MERRY FISHER 1295 FLY





SUMMARY

SPECIFICATIONS

KEY POINTS

EXTERIOR

INTERIOR

ATMOSPHERE

ELECTRONIC PACKS

TECHNICAL INFORMATION

SPECIFICATIONS

LOA

Max draft

Fresh water capacity

1295 FLY

Merry Fisher 1295 FLY



11,92 m / 39'1"

min: 4,46 m / max: 5,08 m

min: 14'77" / max: 16'7"

12,56 m / 41'2'

1,13 m / 3'8"

400 L / 105,7 US gal

3,80 m / 12'5" **Beam**

Air draft (w/wo navigation light)

Hull draft 0.77 m / 2'6"

9 413 kg / 20 752 lbs **Displacement**

Fuel capacity 1200 L / 317 US gal

Black water capacity 120 L / 32 US gal

3

2

Cabins

6/8 **Berths**

Heads

Fridge capacity

Outboard engines max

Designer & Architect

Centkowski & Denert Design / Jeanneau Design

Max option: 164 L / Min standard: 130 L

3 x 300 CV / HP (3 x 221 Kw) + Joystick

Max option: 43,3 US gal / Min standard: 34,34 Us gal

CE certification

B 10 / C 12

MERRY FISHER 1295 Fly: THE JOY OF CRUISING

This new Merry Fisher 1295 Fly features multiple living spaces especially designed for relaxation with family and friends. Plenty of time for swimming and moments with your feet dangling in the water from the aft cockpit, with the electrically controlled starboard-side terrace. Port side, a large side door facilitates the access for everyone on board.

With large, bright windows and a panoramic view over the water, life is sweet aboard this flagship, enhanced by a refined, contemporary selection of materials. Take your place at the helm, and take advantage of the very latest technologies, found aboard the largest boats, for easy handling. The starboard-side door will allow easy access and facilitate maneuvers, for cruising with complete peace of mind. Cast off, and take up residence in one of three comfortable cabins, for a peaceful rest on the water at each stop along your cruise!

MERRY FISHER 1295 FLY




New Merry Fisher identity:

- New shape of hull windows

- Flybridge outboard: a real motoryacht!


1295 FLY





NEW HULL OPTIMIZED FOR OUTBOARDS AND FLAT CRUISING AT INTERMEDIATE SPEEDS, IN THE SAME SPIRIT AS THE HULL DEVELOPED FOR THE MERRY FISHER 1095.

- 1 Large flybridge
- 2 Large glass windows surfaces : a lot of brightness
- 3 Electric terrace (standard)
- 4 Large hull windows (Merry Fisher identity)
- 5 XXL lateral door



- Side boarding door (on portside)
- 3-leaf bay-window opening to port or starboard
- 3 Swimming platforms (standard)
- 4 Hydraulic gangway (optional)





SAFE MANEUVERS & ACCESS ON BOARD

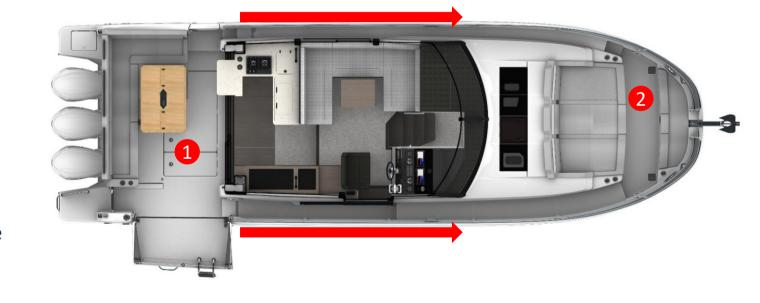


Portside boarding door



Starboard lateral door

- Large aft cockpit
- Large front cockpit/saloon and sunpad
- Excellent circulation on board:
 Main sidedeck on starboard
 Secondary sidedeck on portside



- Main gate
- 2 Storage locker
- 3 Secondary gate
- 4 Aft cockpit table
- 5 Skylight



MERRY FISHER 1295 FLY

L-shaped cockpit with sliding rear bench, allows:

- Lift up the engines
- Keep the seats
- Easy access to the engines

Secondary gate







Gate: Easy access







Option: Wood cockpit table - convertible into sunbed

MERRY FISHER 1295 FLY

Front cockpit in « vis-à-vis »





MERRY FISHER 1295 FLY

Front cockpit in « vis-à-vis »






Front sunbed

XXL front sunbed with filler cushions

MERRY FISHER 1295 FLY

- U-shaped saloon
- Flybridge galley option (sink + grill): in lieu of the standard seat
- 3 20L drawer fridge (optional)

4 Flybridge table (optional)



- U-shaped saloon
- Copilot bench with folding backrest, convertible into chaise-longue
- Front sunbed cushions (optional)









Cockpit with full instrumentation for engine and accessories (same as inside instrumentation)

MERRY FISHER 1295 FLY


Very large windows : a lot of brightness



MERRY FISHER 1295 FLY

GALLEY FACING THE COCKPIT / FACING THE SALOON

- 1 Lacquered storage
- 2 Folding bar
- Microwave oven (optional)
- Ceramic hob (option to replace gas)
- 5 Sink



GALLEY FACING THE COCKPIT / FACING THE SALOON

- 2-drawer fridge 130Lor optional:2-drawer fridge/freezer 144L
- 2 Lacquered storage
- Air conditioning (optional in lieu of standard storage)
- 4 Pocket folder





MERRY FISHER 1295 FLY

GALLEY FACING THE COCKPIT / FACING THE SALOON






Large storage compartment under the floor of the galley


VERY COMFORTABLE SALOON

- 1 Very large U-shaped saloon
- 2 Rotating pilot seat



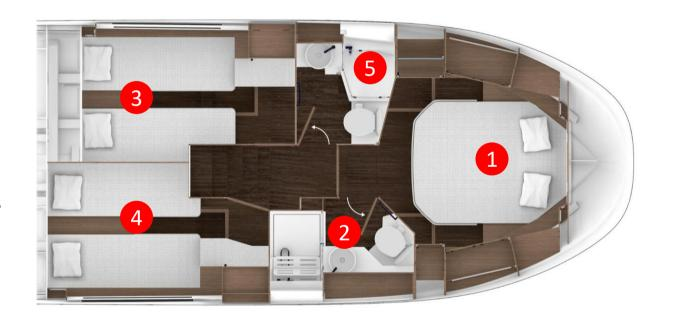
VERY COMFORTABLE SALOON

- Option : Saloon convertible into a bed
- Option : Complete TV prefit (Saloon + front cabin)



MERRY FISHER


- Spacious owner's cabin with private access to the head
- Large en-suite head with shower and separate toilet
- 2nd separate cabin with 2 single beds
- 4 3rd separate cabin with 2 single beds
- 2nd head with shower and separate toilet



MERRY FISHER 1295 FLY

Owner's head

- 1 Separate shower
- 2 Separate toilet
- 3 Storage





MERRY FISHER 1295 FLY

2nd guest head

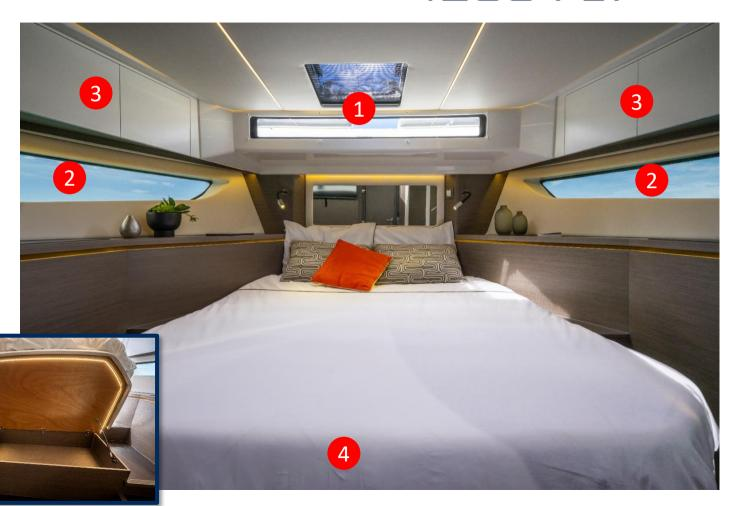
- 1 Separate shower
- 2 Separate WC
- 3 Storage



MERRY FISHER 1295 FLY

LARGE OWNER'S CABIN

- 1 Opening deck panel and Skylight
- 2 Large hull windows
- 3 Lacquered storage
- 4 Large storage under the bed



MERRY FISHER 1295 FLY

LARGE OWNER'S CABIN

- 1 Wardrobes
- 2 Air conditioning (optional in lieu of standard storage)





INTERIEUR

MERRY FISHER 1295 FLY

2nd GUEST CABIN

- 1 Hull window with opening porthole
- 2 Single beds
- 3 Large wardrobe
- 4 Seating





INTERIEUR

MERRY FISHER 1295 FLY

3rd GUEST CABIN

- 1 Hull window with opening porthole
- 2 Single beds
- 3 Large wardrobe
- 4 Seating





ENCLOSURE AND SUN AWNINGS OPTIONS



Flybridge bimini



Front cockpit sunshade on poles

ENCLOSURE AND SUN AWNINGS OPTIONS

1295 FLY




Cockpit sun awning

Aft cockpit enclosure

ATMOSPHERE

EXTERIOR

1295 FLY

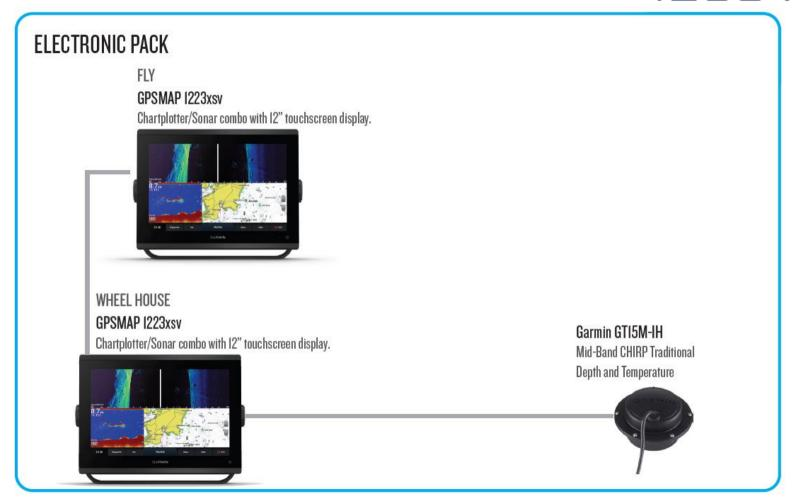


ATMOSPHERE

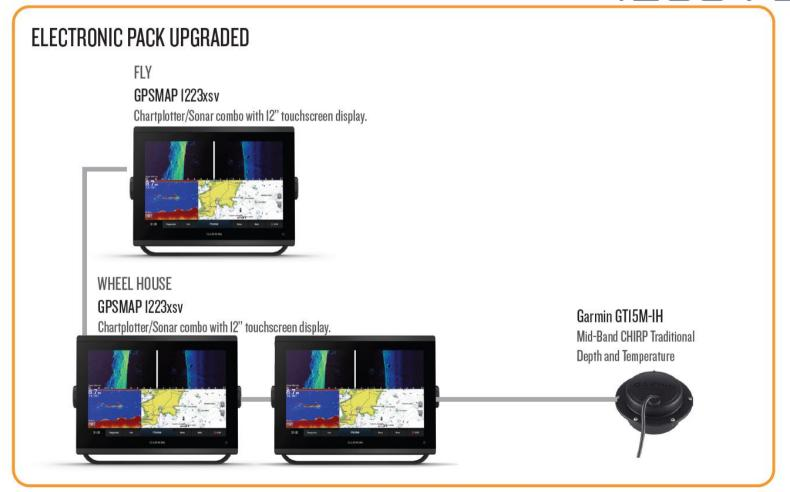
1295 FLY

INTERIOR





1295 FLY



ELECTRONIC OPTION - FLY

1295 FLY











			IVICITYTI	sher 1295 Fly			
				Yamaha 300 US	B2 SBW		
				Caractéristique / Sp			
				3 moteurs hors Bord /		300SBW	
7				Hélice / Propeller:		0000211	
JEANI	NEAU						
				Capacité de carburant	1200	ı	
			Déplacement tota	ıl du bateau / Total displace	ment of boat tested:	12423 Kg	
Regime en tours par minute au tableau de bord / RPM on instrument panel	Vitesse en nœuds moyenne au radar / Average speed on the radar in knots	Consommation moteur en litres par heure / consumption engine in liter an hour	Rendement / Efficiency (L/NM = Liter per Nautical Mile)	Consommation totale en USGal / heure Total consumption in USGal/h	Rendement / Efficiency (USGal/NM)	Autonomie en NM (avec réserve 20%) /Range in NM (with 20% fuel supply)	Trim
500	2,6 Nds	7,1 l/h	2,78L/NM	1,9 USGal/h	,74 USGal/NM	345 NM	
1000	4,3 Nds	15,0 l/h	3,53L/NM	4,0 USGal/h	,93 USGal/NM	272 NM	
1500	6,5 Nds	23,6 l/h	3,63L/NM	6,2 USGal/h	,96 USGal/NM	264 NM	
2000	8,2 Nds	38,7 l/h	4,72L/NM	10,2 USGal/h	1,25 USGal/NM	203 NM	
2500	9,3 Nds	56,3 l/h	6,05L/NM	14,9 USGal/h	1,60 USGal/NM	159 NM	
3000	10,2 Nds	70,1 l/h	6,91L/NM	18,5 USGal/h	1,82 USGal/NM	139 NM	
3500	11,5 Nds	97,5 l/h	8,48L/NM	25,8 USGal/h	2,24 USGal/NM	113 NM	
4000	15,8 Nds	133,5 l/h	8,45L/NM	35,3 USGal/h	2,23 USGal/NM	114 NM	
4500	25,0 Nds	171,8 l/h	6,87L/NM	45,4 USGal/h	1,82 USGal/NM	140 NM	
5000	29,9 Nds	212,0 l/h	7,09L/NM	56,0 USGal/h	1,87 USGal/NM	135 NM	
5500	33,4 Nds	281,5 l/h	8,43L/NM	74,4 USGal/h	2,23 USGal/NM	114 NM	25%
5900	35,6 Nds	295,0 l/h	8,30L/NM	77,9 USGal/h	2,19 USGal/NM	116 NM	50%
				essais: /Optimal theoretical	•		
	ooquo neuve	, rondo, mor logi	o. oom agnoo, amin	camig, non nan, mna 12 ki	o.o., ongmin rough o	ca, androuning	



Engines shaft length

Modèle	Motorisation	Moteur / Engine	Pied d'embase / Shaft length	Longueur en mm / Length in mm	Longueur en pouces / Length in inches	YAMAHA	MERCURY	SUZUKI
		Babord / Port side	EXTRA LONG	635	25''	тх	XL	x
MERRY FISHER 1295 Fly	tri-moteur / triple	Central / Center	ULTRA LONG	762	30"	TU	XXL	XX
		Tribord / Starboard	EXTRA LONG	635	25''	тх	XL	X



Anchoring & mooring

	MOUILLAGE / ANCHORING							AMARR	E / MOORING	PARE-BATTAGES / FENDERS		
Bateaux / Boats	Code / Ref	Ancre I Anchor		Chaîne I Chain		Câblot / Line		Code I Ref	Désignation / Détail	Code / Ref	Désignation / Détail	
Merry Fisher 1295 Fly	162305	16 kg	Plate / Flat	10 mm	28m	40m	18mm	043145	4 x D16 L12000	189033	6 x 700 x D.250	



CE certification

MODELES MODELS	ATTESTATION N° / CERTIFICATE N°	LONGUEUR COQUE* / HULL LENGTH*	LARGEUR COQUE* / HULL BEAM*	CHARGE MAX / MAX LOAD	CATEGORIE / CATEGORY	PERSONNES / PERSONS	PUISSANCE / MAXI POWER		MASSE MAXI MOTEUR / MAX ENGINE WEIGHT	
MERRY FISHER		Mètres / Meters	Mètres / Meters	Kg			Kw	CV / HP	Kg	
Merry Fisher 1095 Fly	En cours / In progress	11,92	3,78	4214	B-C	10 - 12	2 x 220	3 x 220	3 x 990	

MERRY FISHER 1295 FLY

Air draft / Bridge clearance (in milimeters)



MERRY FISHER 1295 FLY

Batteries

Information on batteries for outboard models
Information sur les batteries des modèles hors-bord

Reminder: since 2016 season, batteries are NO MORE delivered with <u>outboard</u> boats (engine batterie(s), fridge battery, bow thruster battery). Dealers have to order batteries by themself and to add their prices in boat quotation.

Except for batteries, all other components (wiring, connectors, ...) are still delivered according to current rules, i.e in standard, in pre-riggings or in option. Hereunder you will find infos and specifications of the recommended batteries.

Rappel: depuis la saison 2016, les batteries NE SONT PLUS LIVREES avec les bateaux hors-bord (batterie(s) moteur, batterie pour frigo, batterie de propulseur). Les concessionnaires doivent commander eux-mêmes les batteries et inclure leur prix dans les devis clients.

En dehors des batteries, les autres composants (câblage, connecteurs, ...) continuent d'être livrés selon les inventaires actuels c'est-à-dire en standard, dans les pré-riggings ou en option selon les cas. Ci-dessous sont indiquées les caractéristiques des batteries recommandées.

	MF605 Série 2	MF695 Série 2	MF695 Sport Série 2	MF795 Série 2	MF795 Sport Série 2	MF895	MF 895 Sport	MF1095 MF1095 Fly	MF 1295 Fly
Engine 1 / Moteur 1	Type 2	Type 2	Type 2	Type 2	Type 2	Type 3	Type 3	Type 2	Type 6
Engine 3 / Moteur 3									Type 6
Engine 2 / Moteur 2	-	-	-	-	-	Type 3		Type 2	Type 6
Fridge / Réfrigérateur / Service	Type 2	Type 2	Type 2	Type 2	Type 2		Type 3	Type 2 Type 2 (qty = 2 batteries)	Type 6 Type 6 Type 6 (qty=3 batteries)
Genset option / Option générateur	-	-	-	-	-	Type 4	Type 4	Type 4	Type 4
Bow thruster option / Option propulseur	-	Type 4	Type 4	Type 4	Type 4	Type 4	Type 4	Type 4 Type 4 (qty = 2 batteries)	Type 4 Type 4 (qty = 2 batteries)
Seakeeper option / Option Seakeep	-	-	-	-	-	-	-	-	Type 6
Climatisation sur batteries / Air conditioning on batteries	-	-	-	Type 7 Type 7 Type 7 Type 7 (qty=3 batteries)	-	-	-	-	-

	Type 2		Ту	Type 3		Type 4		Type 6		/pe 7	
Description	95 AH DUAL AGM (starting + service)		140 AH DUAL AGM (starting + service)		50 AH dry-fit starting battery with low internal resistance (2,2 mOhm)		100 AH AGM starting battery		90 AH Lithium ion (Lithium fe Phosphate)		
Voltage (V)	12	2 V	1	12 V	12	2 V	12	V	1	12 V	
Capacity / Capacité (Ah)	95	20 h	140	20 h	50	20 h	100	20 h	90		
Cranking / Intensité au démarrage (A)	850 CEN		,	750		750		870			
Endurance	360 cycles @ 50%		300 cycles @ 75%		500 cycles @ 75%				> 5000 cycles		
Length / Longueur (mm)	353		513		260		330		353		
Width / Largeur (mm)	175		189		173		173		175		
Height / Hauteur (mm)	190		223		206		240		190		
Weight / Poids									1	3 kg	
Terminal position / Position des cosses	_	•	+		•	•	•	<u> </u>	_	•	
Example / Exemple	Exide Technologie EP800			Exide Technologie EP1200		Exide Technologie EP450		Exide Technologie EM960 (prev. EM1100)		SUPER B Epsilon	
Indicative public price / Prix public indicatif (€ ex. VAT)	150 €		350 €		190 €		270 €		1 665 €		











MERRY FISHER 1295 FLY

This is not a contractual document. This document was updated in June 2023.

It may contain illustrations or text representing or referring to optional equipment. If changes appear on the next model year, with regard to equipment or options reffered to in this document, only the current Jeanneau rate will apply.

